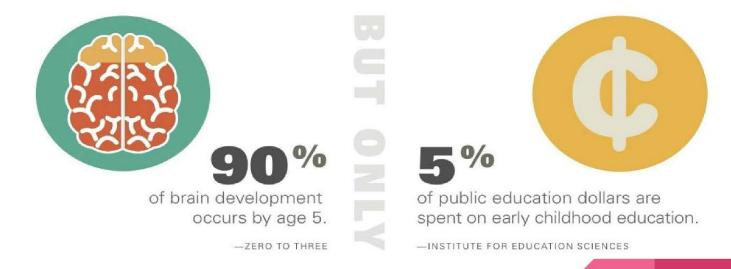
Humble ISD Early Childhood



Cathy Airola Assistant Superintendent of Elementary Luci Schulz Assistant Superintendent of Elementary Ellen Shimer Director of Early Childhood Education

EDUCATING CHILDREN EARLY: WHY IT MATTERS



Why Early Childhood Education in Humble ISD

• Investing dollars in the foundation vs investing in remediation

- High Quality PreK programs set the stage for early learning success and kindergarten readiness (Equal the playing field!)
- Partnerships with families during the formative years

Humble ISD

- 55 classrooms on 19 campuses serving 1068 children
- Children are all considered at risk
 - Disabilities
 - Risk factors for PK eligibility
 - Economically Disadvantaged
 - Homeless
 - Conservatorship of CPS
 - Military
 - Texas Star recipient
 - Language





Continuum of Services

- Universal Programs (Ready Rosie, SPARK and Parent Training) Offered district wide for ALL families
- PK (half day and full day)
- Inclusive Preschool
- Speech Therapy by appointment
- Private Preschool Consultation/Training
- Co Teach in PreK
- Preschool Programs for Children with Disabilities




Defining Quality - HB4 / Rider 78 Impact

High Quality Indicators provide concrete expectations

Curriculum

- Assessment
- Teacher qualifications
- Family Engagement
- Program Evaluation





 \bigcirc


Markers of SUCCESS

-Enrollment Data

-Attendance Data

-Academic Data

-Self Assessment/ Goal Updates



Enrollment Change

- Growth
 - 2015-2016 PK4- 676
 - 2016-2017 PK4-745
 - 2017-2018 PK4-853



Attendance Data Sample

	Excellent 95-100% 14-15 15-16		Good 90-95% 14-15 15-16		On Watch 85-90% 14-15 15-16		Danger Alert 80- 85% 14-15 15-16		Target 0-80% 14-15 15-16	
Humble Elementary	76.8%	69.2%	17.9%	23.1%	0	7.7%	3.6%	0	1.8%	0
Lakeland Elementary	66%	88.5%	22%	9.2%	7%	2.3%	4%	0	1%	0
Park Lakes Elementary	80.8%	86.5%	15.2%	8.3%	3%	3.1%	0	0	1%	0



Academic Data Sample - PK Readiness End-of-Year Composite

Campus	2014-2015 English	2015-2016 English	2016-2017 English	2014-2015 Spanish	2015-2016 Spanish	2016-2017 Spanish
Humble Elementary	88	91	89	75	83	84
Lakeland Elementary	63	93	92	63	95	92
Park Lakes Elementary	83	90	90	78	92	91



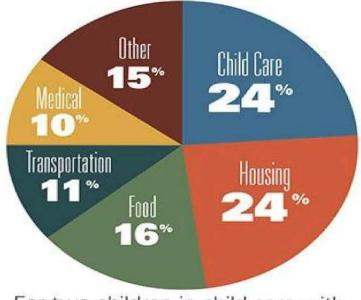
Innovative Practices

- Leadership for Special Education and General Education
- STEPS+ Inclusive Preschool Model
- SPARK

- Full Day and Half Day programming on PK-5 campuses
- Family Engagement district wide
- Social Skills Curriculum
- Professional Development/ Coaching



AVERAGE FAMILY EXPENSES



For two children in child care with 2 working parents, a typical family needs to earn \$61,188.

HIGH QUALITY CHILD CARE COSTS AS MUCH OR MORE THAN COLLEGE TUITION

AVERAGE COST OF CHILD CARE:



AVERAGE COST FOR CHILD CARE AT ACCREDITED CENTER:

^{\$}11,770/year

\$9,500/year



MONEY MATTERS

FUNDING AND RETURN ON INVESTMENT

Every \$1 invested in early childhood education can save \$8 in long-term costs associated with remedial education, criminal justice and welfare payments.



-NATIONAL CONFERENCE OF STATE LEGISLATORS

Future Goals

- Longitudinal data that supports the research regarding early intervention
- Continued development of programs that support ALL learners
- Flexible programming
- Ongoing professional development and family engagement

Our best hope and their best hope is that early intervention will change the trajectory for lifelong success.