

# Student Outcomes Working Group

TEXAS COMMISSION ON PUBLIC SCHOOL FINANCE

STUDENT OUTCOMES BASED ON GRADE 8 STAAR PERFORMANCE



# **STAAR**

### **2011-12 Grade 8 STAAR Mathematics and Reading**

- First year STAAR was administered
- Performance levels were set after testing concluded; campuses and districts not held accountable for student performance in 2012
  - Level I, Unsatisfactory
  - Level II, Phase-in 1, Satisfactory
    - **Passing Standard**
  - Final Level II, Recommended
    - Performance level used in current analysis
  - Final Level III, Advanced



# **Student Outcomes**

#### **Grade-Level Retention**

- Promoted or retained in Grade 8 following the 2011-12 school year
- Grade-level promotion decisions were based on local criteria, not on STAAR performance

#### Graduation

- For promoted students: Graduated within four years
- For retained students: Graduated within five years

#### **Dropout**

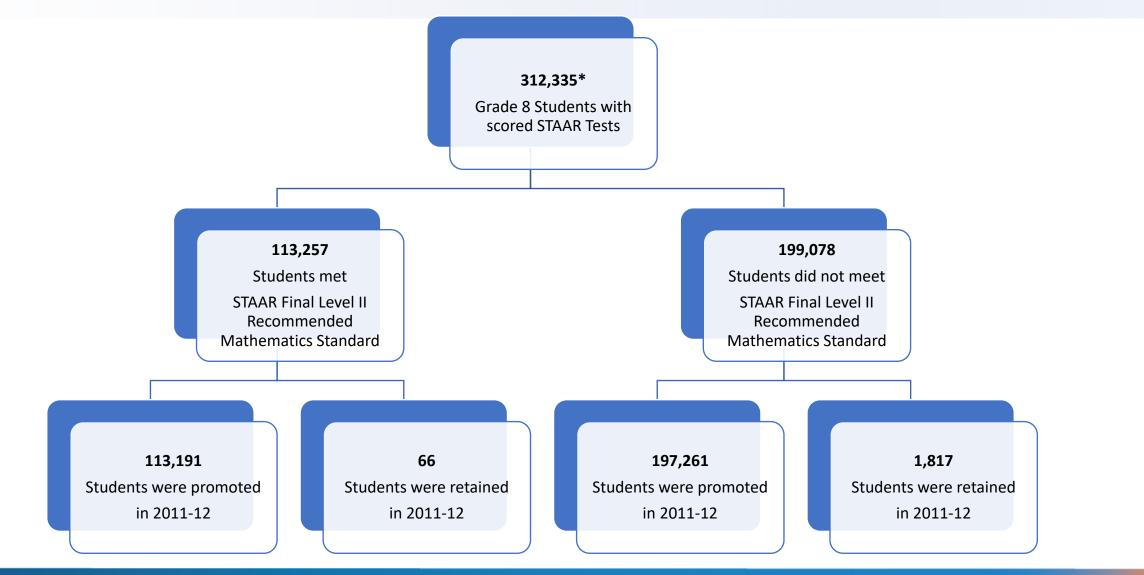
- For promoted students: Dropped out within four years
- For retained students: Dropped out within five years



# Student Outcomes Based on 2011-12 STAAR Grade 8 Mathematics

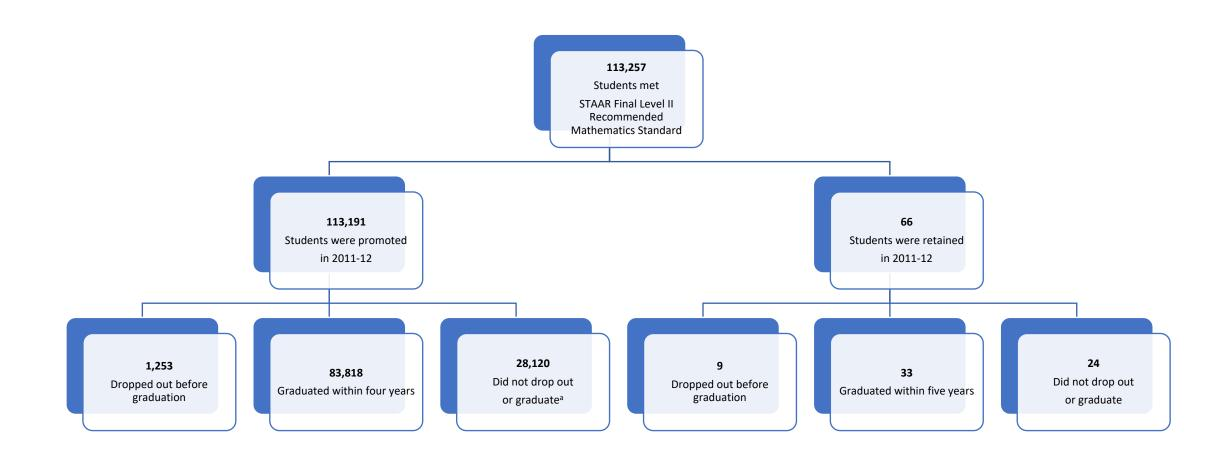


# STAAR Grade 8 Mathematics, 2011-12



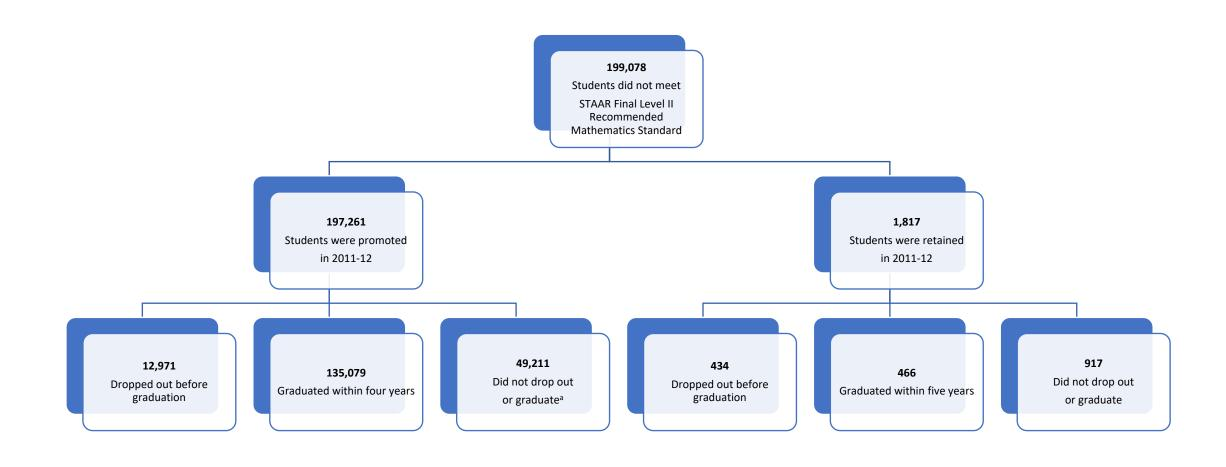


# **Grade 8 Students** Met Final Level II Recommended Mathematics Standard, 2011-12





# **Grade 8 Students** Did Not Meet Final Level II Recommended Mathematics Standard, 2011-12

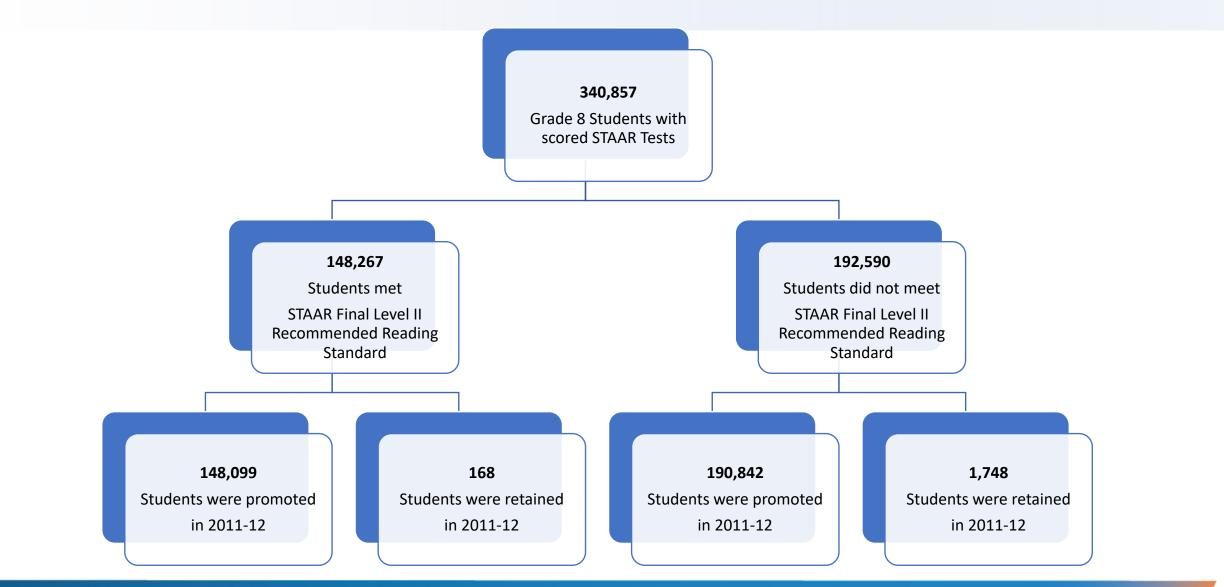




# Student Outcomes Based on 2011-12 STAAR Grade 8 Reading

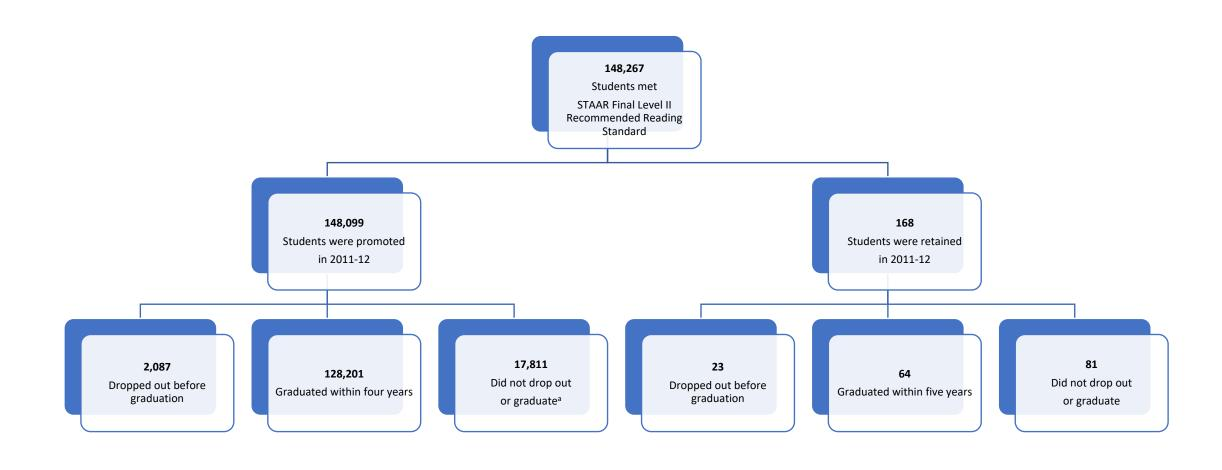


# STAAR Grade 8 Reading, 2011-12





## **Grade 8 Students** Met Final Level II Recommended Reading Standard, 2011-12





# **Grade 8 Students** Did not Meet Final Level II Recommended Reading Standard, 2011-12

