

TEST ADMINISTRATOR MANUAL

Biology

STAAR Alternate 2

Administered April 2019

RELEASED

Texas Essential Knowledge and Skills (TEKS) Curriculum Assessed

Biology		Cluster 1	
Reporting Category 3	Biological Evolution and Classificati demonstrate an understanding of t evolution and the hierarchical class	the theory of biological	
Knowledge and Skills Statement Biology 8	The student knows that taxonomy is a branching classification based on the shared characteristics of organisms and can change as new discoveries are made.		
Essence Statement	Knows that taxonomy is used to classifications shared characteristics.	assify organisms based on	
Item 1 Prerequisite Skill	Observe, record, and compare how characteristics and behaviors of all their basic needs (2)		
Item 2 Prerequisite Skill	Observe, record, and compare how characteristics and behaviors of all their basic needs (2)		
Item 3 Prerequisite Skill	Compare the structures and function that help them live and survive in such as hooves on prairie animals animals (5)	a specific environment	
Item 4 Prerequisite Skill	Recognize that the broadest taxor living organisms is divided into cu domains (6)		

Biology		Cluster 2
Reporting Category 5	Interdependence within Environmental Systems: The student will demonstrate an understanding of the interdependence and interactions that occur within an environmental system and their significance.	
Knowledge and Skills Statement Biology 12	The student knows that interdependence and interactions occur within an environmental system.	
Essence Statement	Knows that interdependence and in environmental system.	nteractions occur within an
Item 5 Prerequisite Skill	Compare the ways living organism and on their environments such a	
Item 6 Prerequisite Skill	Compare the ways living organism and on their environments such a	
Item 7 Prerequisite Skill	Describe the flow of energy withir roles of the Sun, producers, const (5)	
Item 8 Prerequisite Skill	Describe the flow of energy withir roles of the Sun, producers, const (5)	

Biology		Cluster 3
Reporting Category 4	Biological Processes and Systems: demonstrate an understanding of energy conversions, and interactio systems in organisms.	metabolic processes,
Knowledge and Skills Statement Biology 10	The student knows that biological multiple levels.	systems are composed of
Essence Statement	Knows that biological systems hav	e functions and interact.
Item 9 Prerequisite Skill	Observe, record, and compare ho characteristics and behaviors of a their basic needs (2)	
Item 10 Prerequisite Skill	Observe, record, and compare ho characteristics and behaviors of a their basic needs (2)	
Item 11 Prerequisite Skill	Identify the main functions of the organism, including the circulator muscular, digestive, excretory, re integumentary, nervous, and end-	y, respiratory, skeletal, productive,
Item 12 Prerequisite Skill	Identify the main functions of the organism, including the circulator muscular, digestive, excretory, re integumentary, nervous, and end-	y, respiratory, skeletal, productive,

Biology	Cluster 4		
Reporting Category 2	Mechanisms of Genetics: The student will demonstrate an understanding of the mechanisms of genetics.		
Knowledge and Skills Statement Biology 6	The student knows the mechanisms of genetics such as the role of nucleic acids and the principles of Mendelian and non-Mendelian genetics.		
Essence Statement	Recognizes that the structure of DNA determines the inherited traits in organisms.		
Item 13 Prerequisite Skill	Identify ways that young plants resemble the parent plant (K)		
Item 14 Prerequisite Skill	Explore and describe examples of traits that are inherited from parents to offspring such as eye color and shapes of leaves and behaviors that are learned such as reading a book and a wolf pack teaching their pups to hunt effectively (4)		
Item 15 Prerequisite Skill	Explore and describe examples of traits that are inherited from parents to offspring such as eye color and shapes of leaves and behaviors that are learned such as reading a book and a wolf pack teaching their pups to hunt effectively (4)		
Item 16 Prerequisite Skill	Differentiate between inherited traits of plants and animals such as spines on a cactus or shape of a beak and learned behaviors such as an animal learning tricks or a child riding a bicycle (5)		

Biology		Cluster 5
Reporting Category 1	Cell Structure and Function: The student will demonstrate an understanding of biomolecules as building blocks of cells, and that cells are the basic unit of structure and function of living things.	
Knowledge and Skills Statement Biology 5	The student knows how an organism importance of cell differentiation.	n grows and the
Essence Statement	Recognizes the importance of the ce differentiation to the growth of orga	•
Item 17 Prerequisite Skill	Examine evidence that living organisuch as food, water, and shelter for nutrients, sunlight, and space for places.	r animals and air, water,
Item 18 Prerequisite Skill	Identify the basic needs of plants a	nd animals (2)
Item 19 Prerequisite Skill	Recognize the components of cell th	eory (7)
Item 20 Prerequisite Skill	Recognize the components of cell th	eory (7)

Additional resources for STAAR Alternate 2, including the STAAR Alternate 2 Test Administrator Manual and the STAAR Alternate 2 Educator Guide, are available online: http://tea.texas.gov/student.assessment/special-ed/staaralt/

BIOLOGY


- Present Stimulus 1. Communicate: Organisms are classified by their characteristics.
- *Direct* the student to the fins on the fish. *Communicate:* This is a fish that has fins to help it move and balance in the water.
- Communicate: Find the fish with fins.



Scoring Instructions			
Student Action		Test Administrator Action	
If the student finds the fish,	•	mark A for question 1 and move to question 2.	
If the student does not find the fish,		 remove the stimulus; wait at least five seconds; and replicate the initial presentation instructions. 	
After the five-second wait time, if the student finds the fish,		mark B for question 1 and move to question 2.	
After the five-second wait time, if the student does not find the fish,	•	mark C for question 1 and move to question 2.	

- Present Stimulus 2a and 2b. Communicate: Organisms are classified by their characteristics.
- *Direct* the student to Stimulus 2a. *Communicate:* This is a sea turtle with four limbs. The sea turtle uses flipper-shaped limbs to help it move through the water.
- *Direct* the student to each answer choice in Stimulus 2b. *Communicate:* **This is a crab. This is a snail.**
- Communicate: Find the animal that uses limbs to move around in its environment.

Stimulus 2a



Stimulus 2b






Scoring Instructions			
Student Action		Test Administrator Action	
If the student finds the crab in Stimulus 2b,		mark A for question 2 and move to question 3.	
If the student does not find the crab in Stimulus 2b,	•	 model the desired student action by finding the crab in Stimulus 2b and communicate "This is the animal that uses limbs to move around in its environment"; and replicate the initial presentation instructions. 	
After teacher modeling, if the student finds the crab in Stimulus 2b,		mark B for question 2 and move to question 3.	
After teacher modeling, if the student does not find the crab in Stimulus 2b,	-	mark C for question 2 and move to question 3.	

- Present Stimulus 3a and 3b.
- Direct the student to Stimulus 3a. Communicate: Organisms are classified by their characteristics. This is a puffer fish. This is a sea urchin. The puffer fish and the sea urchin have special structures that help them live and survive underwater.
- *Direct* the student to each answer choice in Stimulus 3b. *Communicate* the text in each answer choice.
- Communicate: Find the structure that these two organisms have in common.

Stimulus 3a



Stimulus 3b

They both have dorsal fins that are used for balance.

They both have smooth skin covering their bodies.

They both have spines that are used for protection.

Scoring Instructions			
Student Action		Test Administrator Action	
If the student finds "They both have spines that are used for protection" in Stimulus 3b,	•	mark A for question 3 and move to question 4.	
If the student does not find "They both have spines that are used for protection" in Stimulus 3b,	•	provide one of these allowable teacher assists to the student: • Have the student identify characteristics of a puffer fish and a sea urchin. OR • Highlight the words "have dorsal fins," "have smooth skin," and "have spines" in the answer choices in Stimulus 3b. Replicate the initial presentation instructions.	
After the selected teacher assistance, if the student finds "They both have spines that are used for protection" in Stimulus 3b,	•	mark B for question 3 and move to question 4.	
After the selected teacher assistance, if the student does not find "They both have spines that are used for protection" in Stimulus 3b,	→	mark C for question 3 and move to question 4.	

- Present Stimulus 4a and 4b. Communicate: Organisms are classified by their characteristics.
- *Direct* the student to Stimulus 4a. *Communicate*: **Two of the kingdoms in Eukarya are Plantae and Animalia.** *Communicate* the text in the chart.
- *Direct* the student to the empty box in Stimulus 4a. *Communicate:* The examples of organisms in the kingdom Animalia are missing.
- *Direct* the student to each answer choice in Stimulus 4b. *Communicate* the text in each answer choice.
- Communicate: Find examples of organisms in the kingdom Animalia.

Stimulus 4a

Domain	Eukarya		
Kingdom	Plantae makes their own food	Animalia eats plants and animals	
Examples	mosses, ferns, flowering plants		

Stimulus 4b

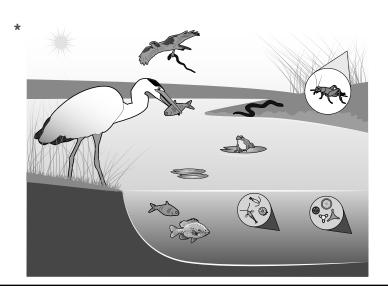
mushrooms, yeast, mold

birds, fish, mammals

fruits, trees, grasses

Scoring Instructions			
Student Action		Test Administrator Action	
If the student finds "birds, fish, mammals" in Stimulus 4b,	•	mark A for question 4 and move to question 5.	
If the student does not find "birds, fish, mammals" in Stimulus 4b,	•	replicate the initial presentation instructions.	
After the teacher repeats the instructions, if the student finds "birds, fish, mammals" in Stimulus 4b,		mark B for question 4 and move to question 5.	
After the teacher repeats the instructions, if the student does not find "birds, fish, mammals" in Stimulus 4b,	→	mark C for question 4 and move to question 5.	

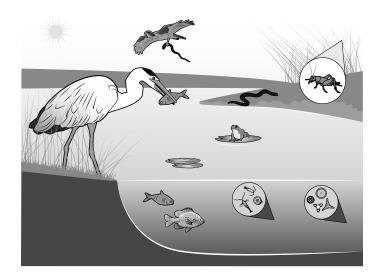
- Present Stimulus 5.
- *Direct* the student to Stimulus 5. *Communicate:* This is a pond. In a pond, organisms live and interact with one another.
- Communicate: Find the pond.




Scoring Instructions			
Student Action		Test Administrator Action	
If the student finds the pond,	•	mark A for question 5 and move to question 6.	
If the student does not find the pond,	•	remove the stimulus;wait at least five seconds; andreplicate the initial presentation instructions.	
After the five-second wait time, if the student finds the pond,	•	mark B for question 5 and move to question 6.	
After the five-second wait time, if the student does not find the pond,	•	mark C for question 5 and move to question 6.	


- Present Stimulus 6a and 6b.
- *Direct* the student to Stimulus 6a. *Communicate:* This is a pond. The sun provides energy to the diatoms under the water. The diatoms are a producer in this pond food chain.
- *Direct* the student to each answer choice in Stimulus 6b. *Communicate:* **These are fish. These are diatoms.**
- Communicate: Find the producers in this pond food chain.

Stimulus 6a



Stimulus 6b

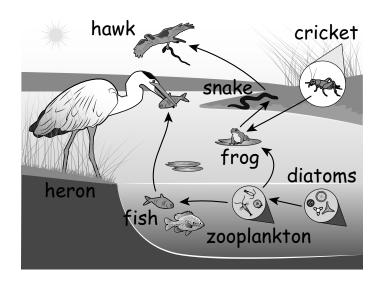




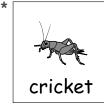
Scoring Instructions		
Student Action		Test Administrator Action
If the student finds the diatoms in Stimulus 6b,	•	mark A for question 6 and move to question 7.
If the student does not find the diatoms in Stimulus 6b,	•	 model the desired student action by finding the diatoms in Stimulus 6b and communicate "The diatoms are the producers in this food chain"; and replicate the initial presentation instructions.
After teacher modeling, if the student finds the diatoms in Stimulus 6b,	•	mark B for question 6 and move to question 7.
After teacher modeling, if the student does not find the diatoms in Stimulus 6b,	•	mark C for question 6 and move to question 7.

- Present Stimulus 7a and 7b.
- *Direct* the student to Stimulus 7a. *Communicate:* This pond food web shows the flow of energy between some organisms.
- Direct the student to each organism in the food web. Communicate the flow of the food web.
- *Direct* the student to each answer choice in Stimulus 7b. *Communicate* the text in each answer choice.
- Communicate: Find an organism in this food web that provides energy directly to the frog.


Stimulus 7a



Stimulus 7b



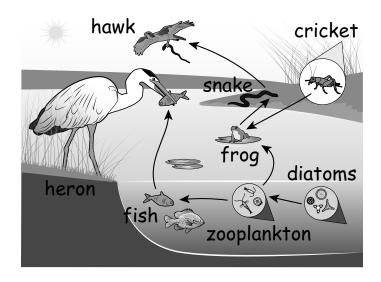




Scoring Instructions			
Student Action		Test Administrator Action	
If the student finds the cricket in Stimulus 7b,	•	mark A for question 7 and move to question 8.	
If the student does not find the cricket in Stimulus 7b,	•	provide one of these allowable teacher assists to the student: • Highlight the direction of the arrows to and from the frog in Stimulus 7a. OR • Highlight or circle the frog in the food web in Stimulus 7a. Replicate the initial presentation instructions.	
After the selected teacher assistance, if the student finds the cricket in Stimulus 7b,	•	mark B for question 7 and move to question 8.	
After the selected teacher assistance, if the student does not find the cricket in Stimulus 7b,	-	mark C for question 7 and move to question 8.	

- Present Stimulus 8a and 8b.
- *Direct* the student to Stimulus 8a. *Communicate:* This is a pond food web, where some organisms are predators of other organisms.
- *Direct* the student to each answer choice in Stimulus 8b. *Communicate* the text in each answer choice.
- Communicate: Find an example of a predator and its prey in this food web.

Stimulus 8a



Stimulus 8b

The fish is a predator of the hawk.


The cricket is a predator of the heron.

The snake is a predator of the frog.

Scoring Instructions			
Student Action		Test Administrator Action	
If the student finds "The snake is a predator of the frog" in Stimulus 8b,	•	mark A for question 8 and move to question 9.	
If the student does not find "The snake is a predator of the frog" in Stimulus 8b,	•	replicate the initial presentation instructions.	
After the teacher repeats the instructions, if the student finds "The snake is a predator of the frog" in Stimulus 8b,	•	mark B for question 8 and move to question 9.	
After the teacher repeats the instructions, if the student does not find "The snake is a predator of the frog" in Stimulus 8b,	•	mark C for question 8 and move to question 9.	

- Present Stimulus 9.
- Direct the student to the Canada goose. Communicate: Animals have coverings on their bodies that help them survive in their environment. This is a Canada goose. The Canada goose has a protective covering of feathers over its body.
- *Direct* the student to the polar bear. *Communicate:* This is a polar bear. The polar bear has a protective covering of fur over its body.
- Communicate: Find the animal that has a protective covering made out of fur.

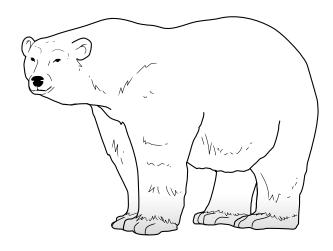




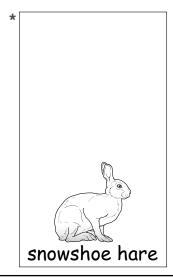
Scoring Instructions			
Student Action		Test Administrator Action	
If the student finds the polar bear,	•	mark A for question 9 and move to question 10.	
If the student does not find the polar bear,	•	remove the stimulus;wait at least five seconds; andreplicate the initial presentation instructions.	
After the five-second wait time, if the student finds the polar bear,	•	mark B for question 9 and move to question 10.	
After the five-second wait time, if the student does not find the polar bear,	•	mark C for question 9 and move to question 10.	

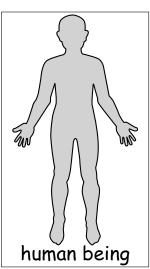
- Present Stimulus 10a and 10b.
- Direct the student to Stimulus 10a. Communicate: Animals have coverings on their bodies that help them survive in their environment. The polar bear's fur protects the bear from extreme temperatures and injury.
- *Direct* the student to each answer choice in Stimulus 10b. *Communicate:* **This is a snowshoe hare. This is a human being.**
- Communicate: Find the animal that is covered with fur.

Stimulus 10a



Stimulus 10b





Scoring Instructions		
Student Action		Test Administrator Action
If the student finds the snowshoe hare in Stimulus 10b,	•	mark A for question 10 and move to question 11.
If the student does not find the snowshoe hare in Stimulus 10b,	•	 model the desired student action by finding the snowshoe hare in Stimulus 10b and communicate "This is the animal that is covered with fur"; and replicate the initial presentation instructions.
After teacher modeling, if the student finds the snowshoe hare in Stimulus 10b,	•	mark B for question 10 and move to question 11.
After teacher modeling, if the student does not find the snowshoe hare in Stimulus 10b,	•	mark C for question 10 and move to question 11.

- Present Stimulus 11a and 11b.
- Direct the student to Stimulus 11a. Communicate: Animals have coverings on their bodies that help them survive in their environment. The human body is covered with skin. Skin protects the body and is part of the integumentary system.
- Direct the student to each answer choice in Stimulus 11b. Communicate the text in each answer choice.
- Communicate: Find one of the main functions of skin in the integumentary system.

Stimulus 11a



Stimulus 11b

changes food into simpler molecules

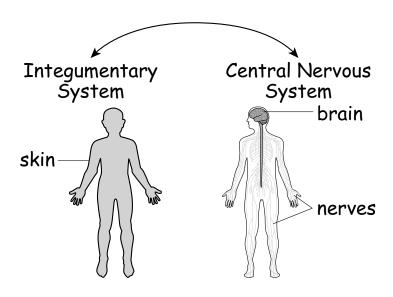
brings oxygen to the lungs

guards against infection

Scoring Instructions				
Student Action		Test Administrator Action		
If the student finds "guards against infection" in Stimulus 11b,	•	mark A for question 11 and move to question 12.		
		provide one of these allowable teacher assists to the student:		
If the student does not find "guards against infection" in Stimulus 11b,	•	 Identify the purpose of fur, feathers, or scales on other animals. OR Have the student identify why humans have skin. 		
		Replicate the initial presentation instructions.		
After the selected teacher assistance, if the student finds "guards against infection" in Stimulus 11b,	•	mark B for question 11 and move to question 12.		
After the selected teacher assistance, if the student does not find "guards against infection" in Stimulus 11b,	•	mark C for question 11 and move to question 12.		

- Present Stimulus 12a and 12b.
- Direct the student to Stimulus 12a. Communicate: This is a diagram of the integumentary system in the human body. This is a diagram of the central nervous system. Communicate the text in the diagrams.
- *Direct* the student to each answer choice in Stimulus 12b. *Communicate* the text in each answer choice.
- Communicate: Find how the integumentary and the central nervous systems work together.

Stimulus 12a



Stimulus 12b


keep the internal organs in the proper place

direct the body to respond to changes in the environment

remove excess carbon dioxide from the body

Scoring Instructions			
Student Action		Test Administrator Action	
If the student finds "direct the body to respond to changes in the environment" in Stimulus 12b,	•	mark A for question 12 and move to question 13.	
If the student does not find "direct the body to respond to changes in the environment" in Stimulus 12b,	•	replicate the initial presentation instructions.	
After the teacher repeats the instructions, if the student finds "direct the body to respond to changes in the environment" in Stimulus 12b,	•	mark B for question 12 and move to question 13.	
After the teacher repeats the instructions, if the student does not find "direct the body to respond to changes in the environment" in Stimulus 12b,	•	mark C for question 12 and move to question 13.	

- Present Stimulus 13.
- *Direct* the student to the young pumpkin plant with only the leaves showing. *Communicate:* **This is a young pumpkin plant that has leaves that resemble its parent plant.**
- *Direct* the student to the parent pumpkin plant with pumpkins on the vine. *Communicate:* **This is a parent pumpkin plant that has leaves and pumpkins.**
- Communicate: Find the young pumpkin plant that has leaves that resemble its parent plant.







Scoring Instructions			
Student Action		Test Administrator Action	
If the student finds the young pumpkin plant,	•	mark A for question 13 and move to question 14.	
If the student does not find the young pumpkin plant,	•	 remove the stimulus; wait at least five seconds; and replicate the initial presentation instructions. 	
After the five-second wait time, if the student finds the young pumpkin plant,	•	mark B for question 13 and move to question 14.	
After the five-second wait time, if the student does not find the young pumpkin plant,	•	mark C for question 13 and move to question 14.	


- Present Stimulus 14a and 14b.
- Direct the student to Stimulus 14a. Communicate: These are flowers on a dogwood tree.
- *Direct* the student to each answer choice in Stimulus 14b. *Communicate* the text in each answer choice.
- Communicate: Find what is inherited from the parent dogwood tree plant.

Stimulus 14a



Stimulus 14b





Scoring Instructions		
Student Action		Test Administrator Action
If the student finds "petal shape" in Stimulus 14b,	•	mark A for question 14 and move to question 15.
If the student does not find "petal shape" in Stimulus 14b,	•	 model the desired student action by finding "petal shape" in Stimulus 14b and communicate "The petal shape is inherited from the parent dogwood tree plant"; and replicate the initial presentation instructions.
After teacher modeling, if the student finds "petal shape" in Stimulus 14b,	•	mark B for question 14 and move to question 15.
After teacher modeling, if the student does not find "petal shape" in Stimulus 14b,	•	mark C for question 14 and move to question 15.

- Present Stimulus 15a and 15b.
- Direct the student to the live oak tree in Stimulus 15a. Communicate: This is a live oak tree, which can grow 40 to 80 feet tall.
- *Direct* the student to the coconut palm tree in Stimulus 15a. *Communicate:* **This is a coconut palm tree, which can grow 60 to 80 feet tall.**
- *Direct* the student to each answer choice in Stimulus 15b. *Communicate* the text in each answer choice.
- Communicate: Find one trait these two trees pass on to their offspring.

Stimulus 15a



live oak tree 40-80 feet



coconut palm tree 60-80 feet

Stimulus 15b

* tree height

tree fungus

tree decay

Scoring Instructions			
Student Action		Test Administrator Action	
If the student finds "tree height" in Stimulus 15b,	•	mark A for question 15 and move to question 16.	
If the student does not find "tree height" in Stimulus 15b,	•	provide one of these allowable teacher assists to the student: • Have the student identify the terms in each answer choice in Stimulus 15b. OR • Highlight "40–80 feet" and "60–80 feet" in Stimulus 15a. Replicate the initial presentation instructions.	
After the selected teacher assistance, if the student finds "tree height" in Stimulus 15b,	•	mark B for question 15 and move to question 16.	
After the selected teacher assistance, if the student does not find "tree height" in Stimulus 15b,	•	mark C for question 15 and move to question 16.	

- Present Stimulus 16a and 16b.
- *Direct* the student to Stimulus 16a. *Communicate:* **This list shows some of the inherited traits of plants.** *Communicate* the text.
- *Direct* the student to each answer choice in Stimulus 16b. *Communicate* the text in each answer choice.
- Communicate: Find an example of an inherited trait of plants.

Stimulus 16a

Inherited Traits of Plants

- · leaf shape
- · plant height
- · flower petal shape

Stimulus 16b

whiskers on a cat

color of the flower

nutrients in the soil

Scoring Instructions		
Student Action		Test Administrator Action
If the student finds "color of the flower" in Stimulus 16b,	•	mark A for question 16 and move to question 17.
If the student does not find "color of the flower" in Stimulus 16b,	•	replicate the initial presentation instructions.
After the teacher repeats the instructions, if the student finds "color of the flower" in Stimulus 16b,	→	mark B for question 16 and move to question 17.
After the teacher repeats the instructions, if the student does not find "color of the flower" in Stimulus 16b,	•	mark C for question 16 and move to question 17.

- Present Stimulus 17.
- *Direct* the student to the boy eating sliced apples. *Communicate:* People need to eat in order to get energy to live. This boy is eating sliced apples.
- Communicate: Find the boy who is eating.



Scoring Instructions				
Student Action		Test Administrator Action		
If the student finds the boy who is eating,	•	mark A for question 17 and move to question 18.		
If the student does not find the boy who is eating,	•	 remove the stimulus; wait at least five seconds; and replicate the initial presentation instructions. 		
After the five-second wait time, if the student finds the boy who is eating,	•	mark B for question 17 and move to question 18.		
After the five-second wait time, if the student does not find the boy who is eating,	•	mark C for question 17 and move to question 18.		


- Present Stimulus 18a and 18b.
- *Direct* the student to Stimulus 18a. *Communicate:* This boy is eating in order to get energy to live. Cells in the body use nutrients from food for energy, growth, and cell repair.
- Direct the student to each answer choice in Stimulus 18b.
- Communicate: Find the bird that is eating in order to get energy to live.

Stimulus 18a



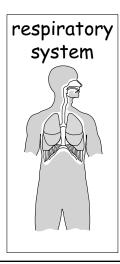
Stimulus 18b

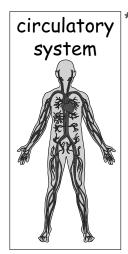




Scoring Instructions				
Student Action		Test Administrator Action		
If the student finds the bird with the worm,	•	mark A for question 18 and move to question 19.		
If the student does not find the bird with the worm,	•	 model the desired student action by finding the bird with the worm and communicate "This is the bird eating a worm in order to get energy to live"; and replicate the initial presentation instructions. 		
After teacher modeling, if the student finds the bird with the worm,	•	mark B for question 18 and move to question 19.		
After teacher modeling, if the student does not find the bird with the worm,	•	mark C for question 18 and move to question 19.		

- Present Stimulus 19.
- *Direct* the student to Stimulus 19. *Communicate*: The human body is made up of many cells. Certain cells perform specific functions within each human body system.
- Direct the student to each answer choice. Communicate the text in each answer choice.
- Communicate: Find the human body system that changes food into nutrients the body can use.



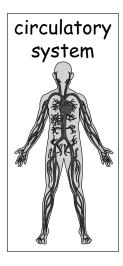


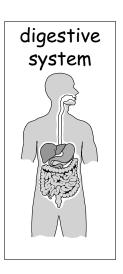


Scoring Instructions				
Student Action		Test Administrator Action		
If the student finds the digestive system,	•	mark A for question 19 and move to question 20.		
If the student does not find the digestive system,	•	provide one of these allowable teacher assists to the student: • Highlight the lungs in the first answer choice, the heart in the second answer choice, and the stomach in the third answer choice. OR • Have the student tell about what happens to food once it enters the human body. Replicate the initial presentation instructions.		
After the selected teacher assistance, if the student finds the digestive system,	•	mark B for question 19 and move to question 20.		
After the selected teacher assistance, if the student does not find the digestive system,	•	mark C for question 19 and move to question 20.		

- Present Stimulus 20a and 20b.
- *Direct* the student to Stimulus 20a. *Communicate:* Here are diagrams of the circulatory system and the digestive system.
- *Direct* the student to each answer choice in Stimulus 20b. *Communicate* the text in each answer choice.
- Communicate: Find the statement that describes how the circulatory system and the digestive system work together.

Stimulus 20a





Stimulus 20b

The digestive system breaks down nutrients, and the circulatory system moves these nutrients throughout the body.

The digestive system moves air from the circulatory system throughout the body.

The digestive system moves oxygen to the circulatory system, and the circulatory system pumps the oxygen throughout the body.

Scoring Instructions					
Student Action		Test Administrator Action			
If the student finds "The digestive system breaks down nutrients, and the circulatory system moves these nutrients throughout the body,"	•	mark A for question 20.			
If the student does not find "The digestive system breaks down nutrients, and the circulatory system moves these nutrients throughout the body,"	•	replicate the initial presentation instructions.			
After the teacher repeats the instructions, if the student finds "The digestive system breaks down nutrients, and the circulatory system moves these nutrients throughout the body,"	•	mark B for question 20.			
After the teacher repeats the instructions, if the student does not find "The digestive system breaks down nutrients, and the circulatory system moves these nutrients throughout the body,"	•	mark C for question 20.			

TEST ADMINISTRATOR MANUAL

STAAR ALTERNATE 2
Biology

April 2019