

Teacher Compensation Trends Texas Commission on Public School Finance

TEXAS EDUCATION AGENCY FEBRUARY 22, 2018

In 2015-16, Salaries & Benefits for Teachers & Teaching Personnel comprised \$25.2 billion (42.9%) of all Revenues in Texas (All Funds)



Category	Total Expenditures	% of Total Revenue (All Funds)
Teacher, Teacher Assistant, Substitute Salary/Wages*	\$21,423,495,000	36.4%
Teacher & Related Payroll Taxes, Retirement, Health & Employee Insurance*	\$3,796,030,676	6.5%
Supplies & Instructional Materials	\$1,887,442,433	3.2%
Services	\$798,332,048	1.4%
Student Service Charges	\$143,587,786	0.24%
Other	\$20,875,451	0.04%
Total Amount Spent on Instruction (All Funds)	\$28,069,763,394	47.7%

Total Revenue (ALL Funds) \$58,797,907,294

*Breakdown next slide

TEA 2015-16 PEIMS Financial Data - categories of instructional expenditures, all funds, including local, state and federal



2015-16 Breakdown of Teacher, Teacher Assistant, Substitute Salaries/Wages & Teacher & Deleted Devroll Texes, Detirement, Health & Employee Insurance

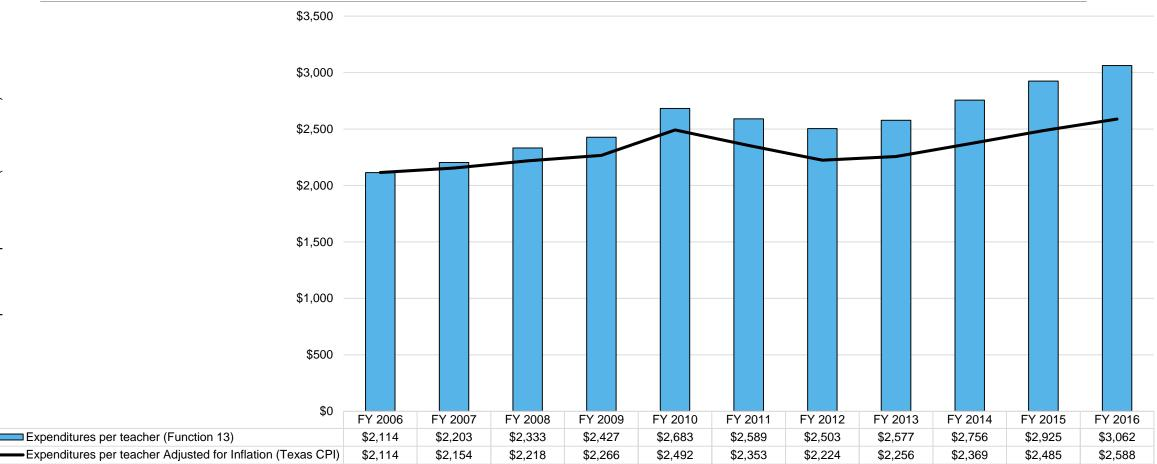
Teacher & Related Payroll Taxes, Retirement, Health & Employee Insurance

	Total	\$21,423,495,000
Salaries/Wages For Substitute Support Personnel		\$28,925,673
Extra Duty Pay / Overtime - Support Personnel		\$33,714,301
Salaries Or Wages For Substitute Teachers /Other Professionals		\$440,824,081
Salaries Or Wages For Support Personnel		\$1,486,406,646
Salaries Or Wages Teachers & Other Professional Personnel		\$19,433,624,299

	Total	\$3,796,030,676
Unemployment Compensation		\$19,816,941
Employee Benefits		\$66,825,486
Workers' Compensation		\$90,999,432
Social Security/Medicare		\$339,450,691
Teacher Retirement/Trs Care		\$709,854,969
Teacher Retirement/TRS Care – On-behalf Payments		\$1,208,550,846
Group Health & Life Insurance		\$1,360,532,311

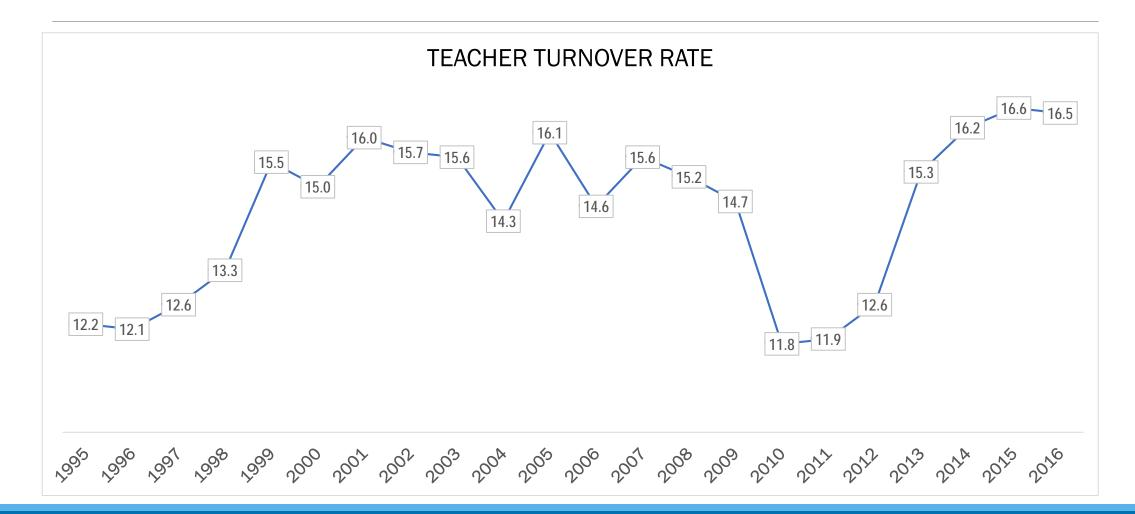


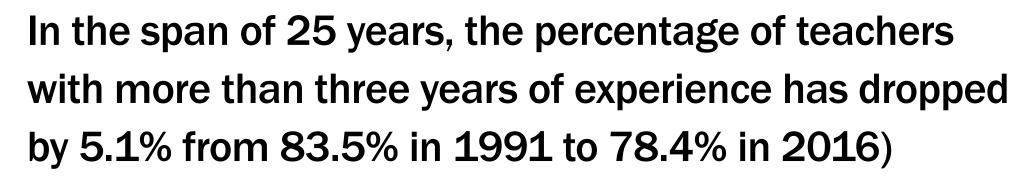
Curriculum Development & Instructional Staff Development (Function 13) expenditures per teacher trend

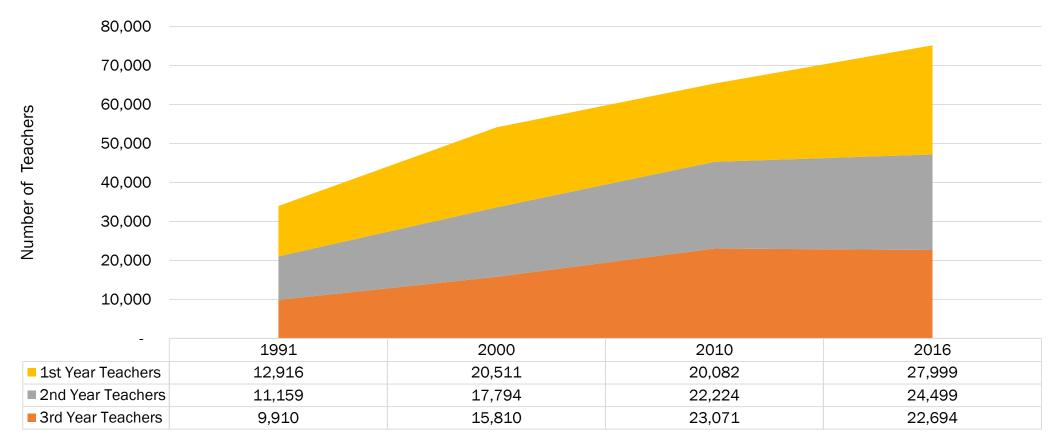




The Teacher Turnover Rate

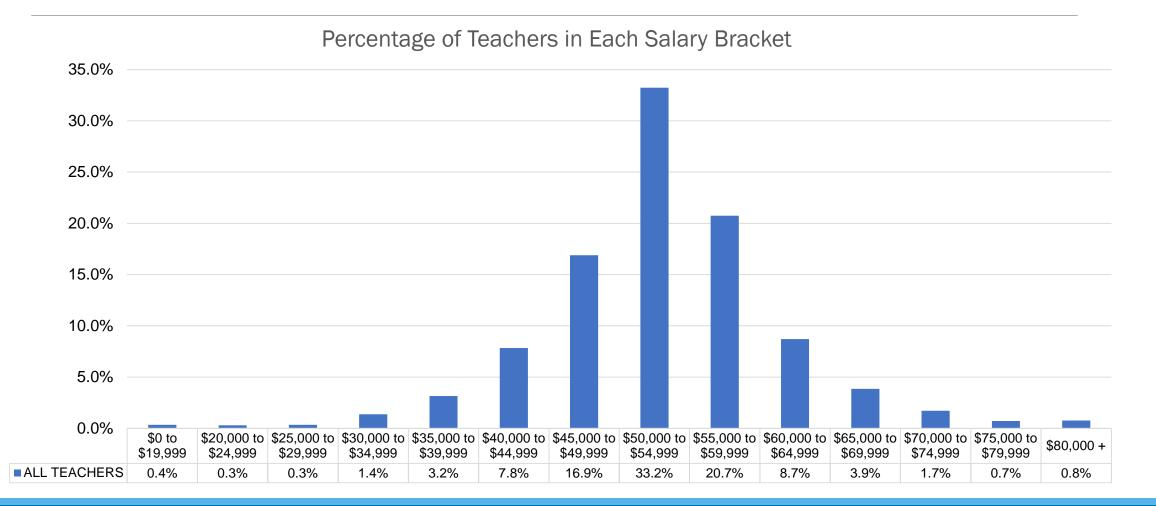






*Teachers in their 4th year or more totaled 171,940 in FY1991, 214,112 in FY2000, 267,726 in FY2010, and 272,160 in FY2016.

Teacher Salary Distribution for the 2015-2016 School Year All TEACHERS





Trends in Student to Teacher & Student to Staff Ratios

