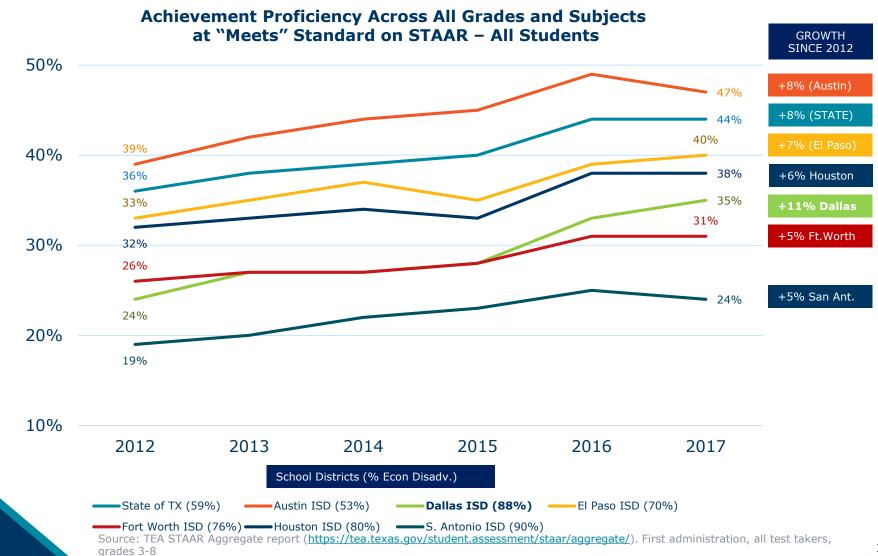
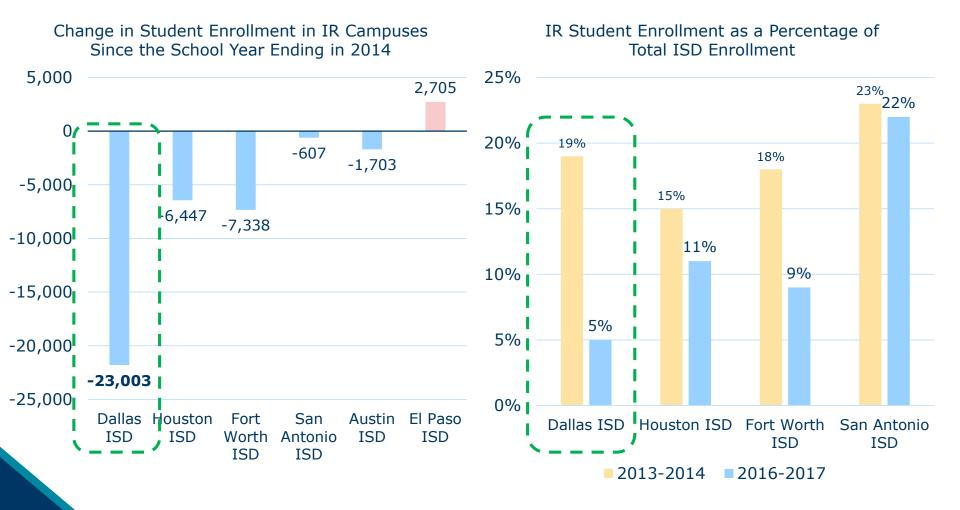
Benchmarking Achievement Growth Across Major TX Urban ISD's Since 2012

Dallas ISD Has Reflected Double Digit Growth, Exceeding All Peers and State

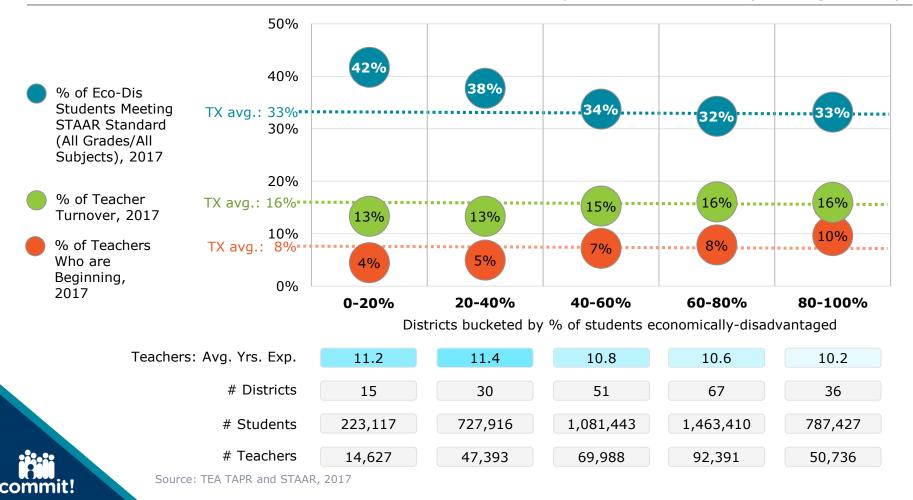


Dallas ISD Has Led All Urban Districts in Reduction of Improvement Required ("IR") Campuses (-70%) and Associated Enrollment (-76%) Since 2014



Low Income Districts Have More Teachers Who are Beginning (First and Second Year) And Higher Teacher Turnover, Drawing Down Achievement For Low Income Students

Eco-Dis Student Achievement vs. Teacher Characteristics, by District Eco-Dis Rate (200 Largest ISDs)



2-YEAR ACE ELEMENTARY SCHOOL MATH ACHIEVEMENT VS. DISTRICT

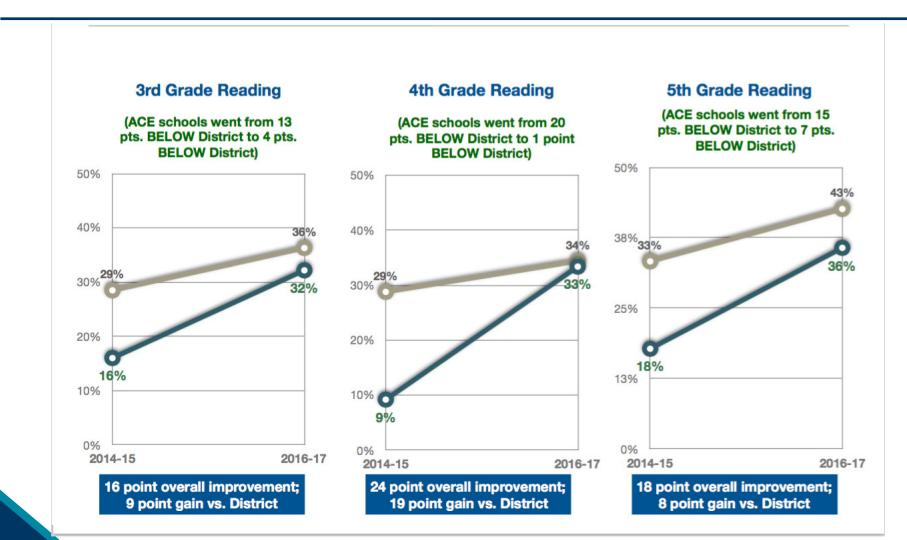
ACE Growth in Math Achievement per STAAR Has Eliminated Gap with District; ACE Elementary Schools Now Exceed DISD Achievement Overall





2-YEAR ACE ELEMENTARY SCHOOL READING ACHIEVEMENT VS. DISTRICT

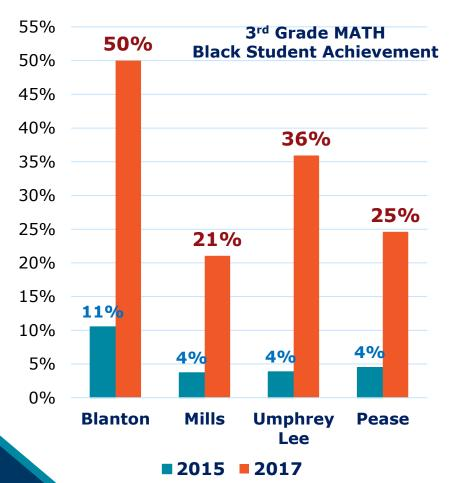
ACE Growth in Reading Achievement Has Substantially Closed Gaps with District

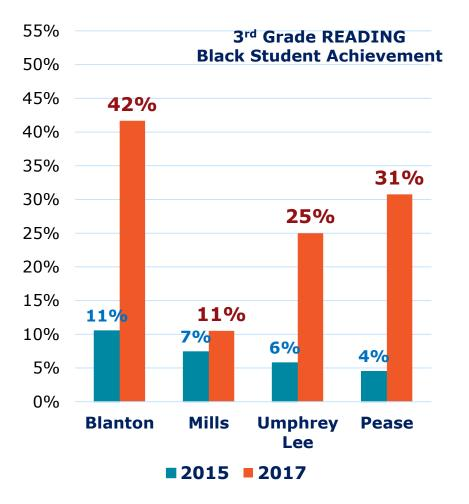




Impact of ACE on Black Reading and Math Achievement

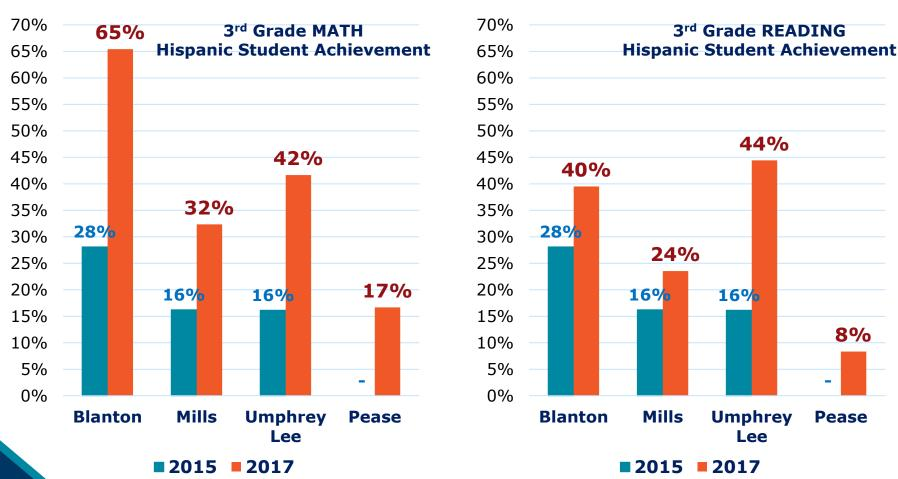
Black Student 3rd Grade Proficiency 4x to 6x* Greater Across Four ACE 1.0 Schools Providing Equity Thru Effective Teachers, Longer School Days, More Resources





Impact of ACE on Hispanic Reading and Math Achievement

Hispanic Student 3rd Grade Proficiency 2x* Greater Across Four ACE 1.0 Schools Providing Equity Thru Effective Teachers, Longer School Days, More Resources





ACE Campuses Cost Between \$700K-\$900k Depending Primarily on Size of Campus/Staff = **~\$1,200 Additional Dollars Per Student**

Total ACE Stipend Cost/Campus				
Actual Campus Example		, camp	45	
Student Enrollment	614			
No. of Teachers	40			
Total Staff	58			
Role	Stipend	No. of Staff	Total Stipend Cost	
Principal	\$15,000	1	\$15,000	
Assistant Principal	\$13,500	2	\$27,000	
Counselor	\$10,000	1	\$10,000	
Teacher	\$10,000	40	\$400,000	
CIC	\$8,000	3	\$24,000	
Media Specialist	\$8,000	1	\$8,000	
Total Stipend Cost/Campus			\$484,000	
Total Stipend Cost/Student			<i>\$788</i>	

ACE Total Incremental Cost/Campus			
Per Campus Average			
STUDENT ENROLLMENT NO. OF TEACHERS TOTAL STAFF	614 40 58		
STIPENDS	\$484,000		
Principal	\$15,000		
Assistant Principal	\$27,000		
Teacher	\$400,000		
Counselor	\$10,000		
Instructional Coach	\$24,000		
Librarian	\$8,000		
PROFESSIONAL DEVELOPMENT	\$85,000		
PD resources	\$20,000		
Teaching Trust professional development	\$55,000		
Other PD vendors (placeholder)	\$10,000		
EXTENDED DAY	\$163,940		
Extra duty pay for teachers	\$37,440		
6pm transportation (\$31.5K per campus)	\$31,500		
After school enrichment for students	\$95,000		
CULTURE & CLIMATE	\$53,920		
Uniforms	\$18,420		
Non-structural facility upgrades	\$25,000		
Campus branding	\$2,500		
Library renovation	\$8,000		
LITERACY & TECHNOLOGY RESOURCES	\$8,000		
Campus library books and media (Year 1)	\$5,000		
Classroom libraries (Year 1)	\$3,000		
GRAND TOTAL	\$794,860		
GRAND TOTAL PER STUDENT	\$1,295		