

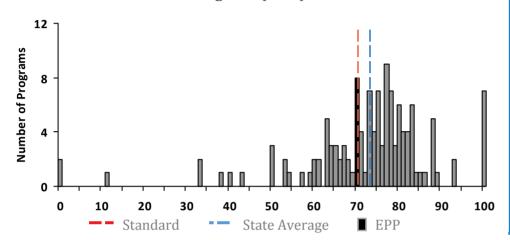
Accountability System for Educator Preparation (ASEP) Indicator 2: Principal Appraisal of First-Year Teachers

A+ TEXAS TEACHERS

This report presents results from the principal survey of beginning teachers. In this survey, principals describe the preparation of new teachers in six categories of practices. Principals complete surveys for first-year teachers who graduated at any time during the 5 years prior to the reporting period and who taught in the Texas public school system for a minimum of 5 months during the reporting period. Teachers on both standard and probationary certificates are included.

Percentages note the percent of teachers prepared by an EPP who received an average score of Sufficiently Prepared or Well Prepared when all applicable questions were averaged, and within each of the six categories. The overall percentage serves as indicator 2 of the Accountability System for Educator Preparation (ASEP) Accountability Performance Indicators. The percentages within each category are Consumer Information, required by the Texas Education Code. Due to teachers having strengths in different areas and the way the overall indicator is computed, the percentages in the six categories cannot be expected to average to the overall proficiency standard. For details about the survey, visit: https://tinyurl.com/ydy335z8

2016-17 State Distribution of Indicator 2 Across Education Preparation **Programs (EPPs)**



Indicator 2 Outcomes				
EPP Score:	70			
Standard:	70*			
State Average:	73			
Met Standard 2:	Yes			
ЕРР Туре:	Alternative			
Region ESC:	Houston			
# Certifications:	4326			
# Graduates rated (N): 3348			
*Reporting purposes only for 2016-17				

2016-17 Percentage of First Year Teachers Designated as Sufficiently or Well Prepared

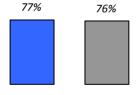
Instruction

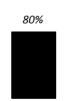
A+ TEXAS TEACHERS

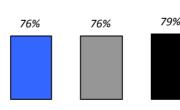
Alternative

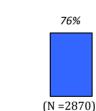
All TX EPPs

Classroom Environment









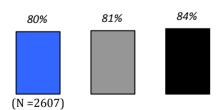
76%



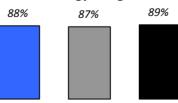
Students with Disabilities



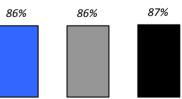
English Language Learners



Technology Integration



Use Technology with Data



2016-17 Number of Teachers Rated by Area

English Language Arts	359	General Elementary	358	Languages other than English	78
Mathematics	221	Special Education	526	Career and Technical Education	126
Science	243	Health/Physical Ed.	159	Technology/Applications/Computer Science	9
Social Studies	248	Professional		Bilingual/English as a Second Language	730
Fine Arts	190	Other			

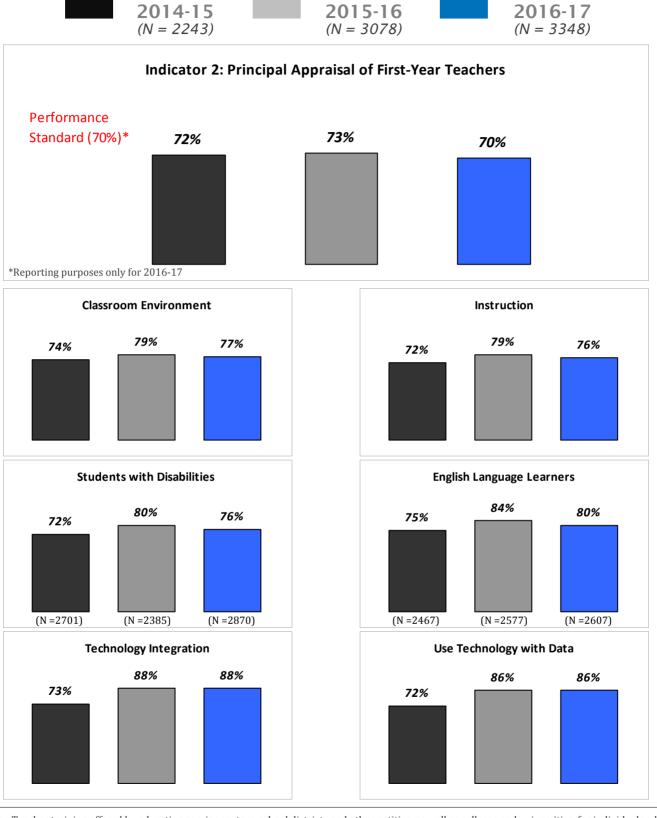
2016-17 Percentage of Teachers Rated Sufficiently or Well Prepared

A+ TEXAS TEACHERS (N=3348)

0.0			0.	
0%	100%	EPP	State	Classroom Environment
				To effectively implement discipline management procedures
		82%	84%	To communicate clear expectations for achievement and behavior that promote and encourage self-discipline and self-directed learning
		87%	89%	To provide support to achieve a positive, equitable, and engaging learning environment
		90%	92%	To build and maintain positive rapport with students
		87%	89%	To build and maintain positive rapport and two-way communication with students' families
				Instruction
		83%	86%	To implement varied instruction that integrates critical thinking, inquiry, and problem solving
		83%	86%	To respond to the needs of students by being flexible in instructional approach and differentiating instruction
		84%	86%	To use the results of formative assessment data to guide instruction
		85 %	87%	To engage and motivate students through learner-centered instruction
		84%	87%	To integrate effective modeling, questioning, and self-reflection (self-assessment) strategies into instruction
		86%	88%	To assume various roles in the instructional process (e.g. instructor, facilitator, audience)
		87%	89%	To set clear learning goals and align instruction with standards-based content
		87%	90%	To provide quality and timely feedback to students
				Students with Disabilities
		82%	84%	To differentiate instruction to meet the academic needs of students with disabilities
		81%	82%	To differentiate instruction to meet the behavioral needs of students with disabilities
		84%	87%	To provide appropriate ways for students with disabilities to demonstrate their learning
		89%	91%	To understand and adhere to the federal and state laws that govern special education services
		85%	88%	To make appropriate decisions (e.g., when and how to make accommodations and/or modifications to instruction, assessment, materials, delivery, and classroom procedures) to meet the learning needs of students who have an IEP
		83%	86%	To develop and/or implement formal and informal assessment that track students' progress toward IEP goals and objectives
		88%	91%	To collaborate with others, such as para-educators and other teachers, in meeting the academic, developmental, and behavioral needs of students with disabilities
				English Language Learners
		85 %	88%	To provide appropriate ways for LEP-ELL students to demonstrate their learning
		88%	91%	To understand and adhere to federal and state laws that govern education services for LEP-ELL students
		90%	93%	To comply with district and campus policies and procedures regarding LEP-ELL students
		85%	88%	To support LEP-ELL students in mastering the Texas Essential Knowledge and Skills (TEKS), including the English Language Proficiency Standards (ELPS)
		86%	89%	To model and teach the forms and functions of academic English in content areas
				Technology Integration
				To use technology available on the campus to integrate curriculum TEKS and Technology Application TEKS to support student learning
		90%	92%	To provide technology based classroom learning opportunities that allow students to interact with real-time and/or online content
		90%	92%	To teach students developmentally appropriate technology skills
		91%	92%	To use technology to make learning more active and engaging for students
				Using Technology with Data
		90%	92%	To use available technology to collect, manage and analyze student data using software programs (such as Excel or an electronic gradebook)
		88%	90%	To use available technology to collect, manage, and analyze data from multiple sources in order to interpret learning results for students
				To use available technology to document student learning to determine when an intervention is necessary and appropria
				To use available technology to collect and manage formative assessment data to guide instruction

Percentage of First Year Teachers Appraised as Sufficiently or Well Prepared from 2015 - 2017

A+ TEXAS TEACHERS



Alternative - Teacher training offered by education service centers, school districts and other entities, as well as colleges and universities, for individuals who already hold a baccalaureate degree.

 $Traditional - Teacher \ training \ of fered \ by \ colleges \ and \ universities \ as \ part \ of \ an \ undergraduate \ degree \ program.$

Traditional/Alternative - Teacher training includes undergraduate preparation as well as alternative and/or post-baccalaureate preparation

 $Source: State\ Board\ for\ Educator\ Certification\ (https://secure.sbec.state.tx.us/SBECOnline/approvedprograms.asp?s=3)$