

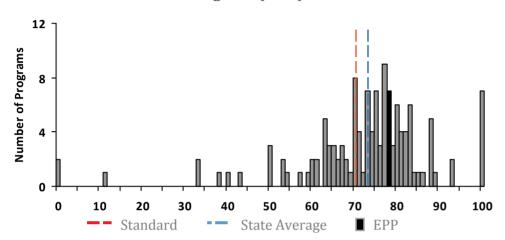
Accountability System for Educator Preparation (ASEP) Indicator 2: Principal Appraisal of First-Year Teachers

REG 10 EDUCATION SERVICE CENTER

This report presents results from the principal survey of beginning teachers. In this survey, principals describe the preparation of new teachers in six categories of practices. Principals complete surveys for first-year teachers who graduated at any time during the 5 years prior to the reporting period and who taught in the Texas public school system for a minimum of 5 months during the reporting period. Teachers on both standard and probationary certificates are included.

Percentages note the percent of teachers prepared by an EPP who received an average score of Sufficiently Prepared or Well Prepared when all applicable questions were averaged, and within each of the six categories. The overall percentage serves as indicator 2 of the Accountability System for Educator Preparation (ASEP) Accountability Performance Indicators. The percentages within each category are Consumer Information, required by the Texas Education Code. Due to teachers having strengths in different areas and the way the overall indicator is computed, the percentages in the six categories cannot be expected to average to the overall proficiency standard. For details about the survey, visit: https://tinyurl.com/ydy335z8

2016-17 State Distribution of Indicator 2 Across Education Preparation Programs (EPPs)



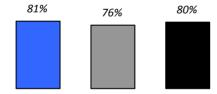
Indicator 2 Outcomes				
EPP Score:	78			
Standard:	70*			
State Average:	73			
Met Standard 2:	Yes			
ЕРР Туре:	Alternative			
Region ESC:	Richardson			
# Certifications:	228			
# Graduates rated (N): 117			
*Reporting purposes only for 2016-17				

2016-17 Percentage of First Year Teachers Designated as Sufficiently or Well Prepared

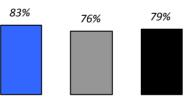
REG 10 EDUCATION SERVICE CENTER Alternative

All TX EPPs

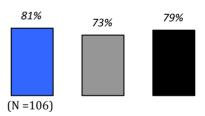
Classroom Environment



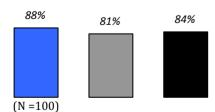
Instruction



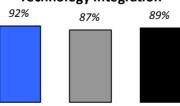
Students with Disabilities



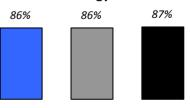
English Language Learners



Technology Integration



Use Technology with Data



2016-17 Number of Teachers Rated by Area

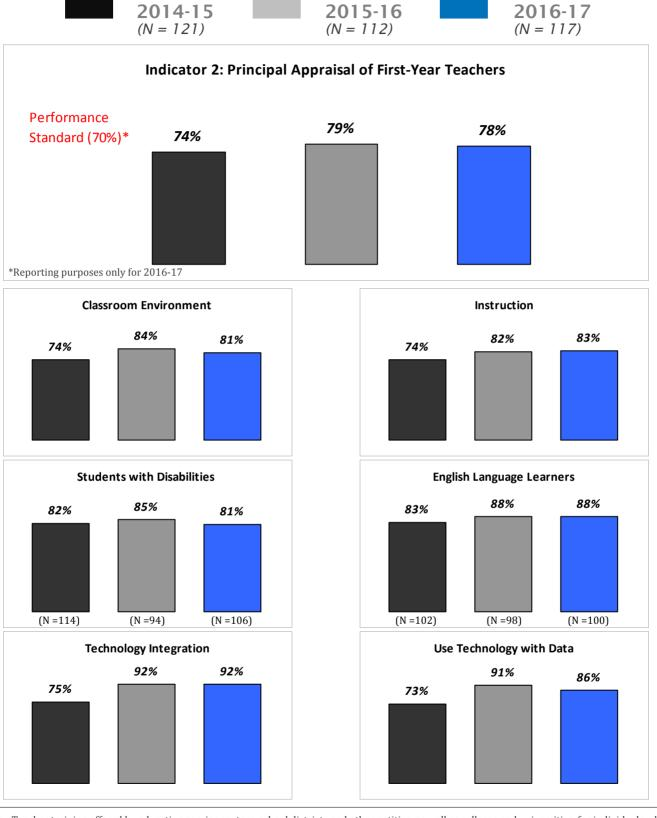
13	General Elementary	37	Languages other than English	1
6	Special Education	14	Career and Technical Education	4
6	Health/Physical Ed.	4	Technology/Applications/Computer Science	
5	Professional		Bilingual/English as a Second Language	101
8	Other			
1	3 5 5 8	Special Education Health/Physical Ed. Professional	Special Education 14 Health/Physical Ed. 4 Professional	Special Education 14 Career and Technical Education Health/Physical Ed. 4 Technology/Applications/Computer Science Professional Bilingual/English as a Second Language

2016-17 Percentage of Teachers Rated Sufficiently or Well Prepared REG 10 EDUCATION SERVICE CENTER (N=117)

00/	1000/	EDD Ctot	Classes on Environment	
0%	100%		Classroom Environment	
			To effectively implement discipline management procedures	
		85% 84%	To communicate clear expectations for achievement and behavior that promote and encourage self-discipline and self-directed learning	
		89% 89%	To provide support to achieve a positive, equitable, and engaging learning environment	
		92% 92%	To build and maintain positive rapport with students	
		90% 89%	To build and maintain positive rapport and two-way communication with students' families	
			Instruction	
		88% 86%	To implement varied instruction that integrates critical thinking, inquiry, and problem solving	
		87% 86%	To respond to the needs of students by being flexible in instructional approach and differentiating instruction	
		90% 86%	To use the results of formative assessment data to guide instruction	
		89% 87%	To engage and motivate students through learner-centered instruction	
		89% 87%	To integrate effective modeling, questioning, and self-reflection (self-assessment) strategies into instruction	
		90% 88%	To assume various roles in the instructional process (e.g. instructor, facilitator, audience)	
		90% 89%	To set clear learning goals and align instruction with standards-based content	
		91% 90%	To provide quality and timely feedback to students	
			Students with Disabilities	
		87% 84%	To differentiate instruction to meet the academic needs of students with disabilities	
		85% 82%	To differentiate instruction to meet the behavioral needs of students with disabilities	
		92% 87%	To provide appropriate ways for students with disabilities to demonstrate their learning	
		92% 91%	To understand and adhere to the federal and state laws that govern special education services	
		91% 88%	To make appropriate decisions (e.g., when and how to make accommodations and/or modifications to instruction, assessment, materials, delivery, and classroom procedures) to meet the learning needs of students who have an IEP	
		88% 86%	To develop and/or implement formal and informal assessment that track students' progress toward IEP goals and objectives	
		91% 91%	To collaborate with others, such as para-educators and other teachers, in meeting the academic, developmental, and behavioral needs of students with disabilities	
English Language Learners				
		89% 88%	To provide appropriate ways for LEP-ELL students to demonstrate their learning	
		93% 91%	To understand and adhere to federal and state laws that govern education services for LEP-ELL students	
		95% 93%	To comply with district and campus policies and procedures regarding LEP-ELL students	
		92% 88%	To support LEP-ELL students in mastering the Texas Essential Knowledge and Skills (TEKS), including the English Language Proficiency Standards (ELPS)	
		93% 89%	To model and teach the forms and functions of academic English in content areas	
			Technology Integration	
			To use technology available on the campus to integrate curriculum TEKS and Technology Application TEKS to support student learning	
		92% 92%	To provide technology based classroom learning opportunities that allow students to interact with real-time and/or online content	
		93% 92%	To teach students developmentally appropriate technology skills	
		92% 92%	To use technology to make learning more active and engaging for students	
			Using Technology with Data	
		89% 92%	To use available technology to collect, manage and analyze student data using software programs (such as Excel or an electronic gradebook)	
		89% 90%	To use available technology to collect, manage, and analyze data from multiple sources in order to interpret learning results for students	
		89% 89%	To use available technology to document student learning to determine when an intervention is necessary and appropri	
		90% 90%	To use available technology to collect and manage formative assessment data to guide instruction	

Percentage of First Year Teachers Appraised as Sufficiently or Well Prepared from 2015 - 2017

REG 10 EDUCATION SERVICE CENTER



Alternative - Teacher training offered by education service centers, school districts and other entities, as well as colleges and universities, for individuals who already hold a baccalaureate degree.

 $Traditional \hbox{ --} Teacher training offered by colleges and universities as part of an undergraduate degree program.$

Traditional/Alternative - Teacher training includes undergraduate preparation as well as alternative and/or post-baccalaureate preparation

 $Source: State\ Board\ for\ Educator\ Certification\ (https://secure.sbec.state.tx.us/SBECOnline/approvedprograms.asp?s=3)$